# **Suilt Along** with Quilters Select






# **Suilt Along** with Quilters Select

3 1/2" CUT				
6 1/2" 4-1	atch Unit			
			2" CUT <b>3 1/2" 4-Pat</b>	ch Unit






#### **Wuilt Along** with Quilters Selects








### uilt Along with Quilters Select








## **WILTERS SELECT**







### Uilt Along with QUILTERS SELECT.







## **Wullt Along** with Quilters Selects

